

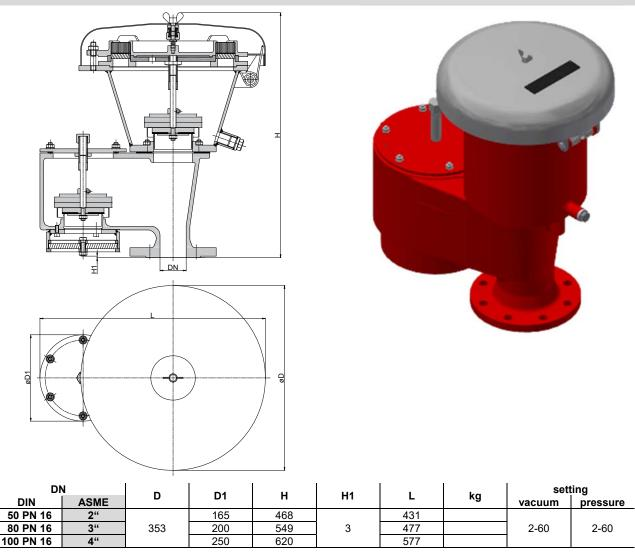
Type sheet Deflagration and endurance burning proof pressure and vacuum relief valve KITO[®] VD/KG-BEH-6-IIB3-...



Application

As end-of-line armature, for venting apertures on tank installations, deflagration and endurance burning proof. Tested and approved against atmospheric deflagrations for all materials of the explosion group IB3 with a maximum experimental safe gap (MESG) ≥ 0.65 mm and an maximum operating temperature of 60 °C. Used mainly as venting and breather device for fixed roof tanks. Used to prevent inadmissible pressure and vacuum and to minimize unwelcome gas losses or inadmissible emissions respectively. The housing is mounted perpendicularly on a tank roof. Available with an explosion and endurance burning proofed condensate drain device.

Dimensions (mm) and settings (mbar)



Indicated weights are understood without weight load and refer to the standard design

Example for order

KITO® VD/KG-BEH-6-IIB3-50

(design DN 50 with flange connection DN 50 PN 16)

Type examination certificate to EN ISO 16852 and C€-marking in accordance to ATEX-Directive 2014/34/EU

KITO Armaturen GmbH "

+49 (0) 531 23000-0 +49 (0) 531 23000-10

Grotrian-Steinweg-Str. 1c www.kito.de D-38112 Braunschweig

VAT Reg.No DE812887561 info@kito.de \bowtie

E 25 N 12-2019 Date: Abt. Doku KITO Created: Design subject to change

page 1 of 2



Type sheet

Deflagration and endurance burning proof pressure and vacuum relief valve KITO[®] VD/KG-BEH-6-IIB3-...



Design

	standard	optionally
housing upper part	steel	stainless steel mat. no. 1.4571
housing lower part	cast steel mat. no. 1.0619 / steel	stainless cast steel mat. no. 1.4408 / ss mat. no. 1.4571
cover	steel	stainless steel mat. no. 1.4301
gasket	PTFE	
valve seat	stainless steel mat. no. 1.4571	
KITO [®] -flame arrester element	interchangeable	
KITO [®] -casing / KITO [®] -grid	stainless steel mat. no. 1.4408 / 1.4310 (top), mat. no. 1.4571 / 1.4310 (under)	stainless steel mat. no. 1.4408 / 1.4571 (top), mat. no. 1.4571 / 1.4571 (under)
weather hood	steel, hood can fold automatically as a result of folding mechanism and fusing element	stainless steel mat. no. 1.4571, hood can fold automati- cally as a result of folding mechanism and fusing ele- ment
flange connection	EN 1092-1 type B1	ASME B16.5 Class 150 RF

Design valve pallet

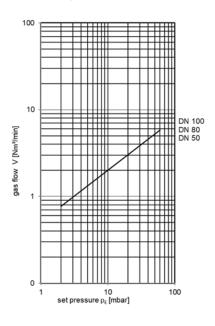
design	pressure range l 2 - < 3.5 mbar	pressure range II ≥ 3.5 - 14 mbar	pressure range III > 14 - 35 mbar	pressure range IV > 35 - 60 mbar
pallet	aluminum	stainless steel mat. no. 1.4571	stainless steel mat. no. 1.4571	stainless steel mat. no. 1.4571
valve spindle	aluminum / stainless steel	stainless steel	stainless steel	stainless steel
	mat. no. 1.4571	mat. no. 1.4571	mat. no. 1.4571	mat. no. 1.4571
valve sealing	FEP & HD3822	FEP & HD3822	PTFE	PTFE

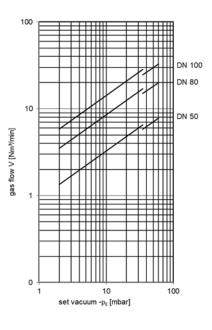
Performance curves

Flow capacity V based on air of a density ρ = 1.29 kg/m³ at T = 273 K and atmospheric pressure p = 1.013 mbar. For other gases the flow can be approximately calculated by

$$\dot{V}_{20\%} = \dot{V}_{b} \cdot \sqrt{\frac{\rho_{b}}{1.29}}$$
 or $\dot{V}_{b} = \dot{V}_{20\%} \cdot \sqrt{\frac{1.29}{\rho_{b}}}$

The indicated flow rates will be reached by an accumulation of 20 % above valve's setting. If the allowable overpressure is less 40%, please consult der factory for the corrected volume flow.





page 2 of 2

KITO Armaturen GmbH Grotrian-Steinweg-Str. 1c D-38112 Braunschweig VAT Reg.No DE812887561

- +49 (0) 531 23000-0
- +49 (0) 531 23000-10
- www.kito.de \bowtie

)

info@kito.de

E 25 N Date: 12-2019 Created: Abt. Doku KITO Design subject to change